

To: Dr. Marco Antonio Lara, Superintendent South Texas ISD Board of Directors
From: Jeff Hembree, Deputy Superintendent
Date: August 20, 2019

RE: 2019 State Accountability Report

The Texas Education Agency released the 2019 State Accountability Reports on August 15, 2019. The state accountability system is based primarily upon the State of Texas Assessments of Academic Readiness (STAAR) examinations. This is the second year of this version of the state accountability system with A through F grades being assigned to districts. It is the first year of A through F grades being assigned to campuses.

South Texas ISD received an A accountability rating with an overall numeric score of 97. The district received the Post-Secondary Readiness Distinction. This is the only distinction available at the district level. STISD has earned this distinction for the sixth consecutive year, which is every year it has been part of the state accountability system. There are only seventy-one district in the state who received the 2019 Post-Secondary Readiness Distinction.

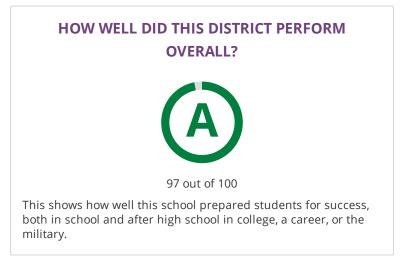
The STISD campuses overall letter grades and numeric scores for this year are: Rising Scholars – A (97), STPA – A (97), World Scholars – A (94), Medical Academy – A (93), Med High – A (94), and Science Academy – A (94). Rising Scholars, Med High, and Science Academy received all distinctions available. STPA, World Scholars, and Medical Academy received all distinctions available except one.

The district and campus reports are on the following pages.

We are proud of our students, parents, teachers, and all faculty members. The high level of student performance reflected in these reports demonstrates their hard work and commitment to excellence.

Thank you.


DISTRICT OVERVIEW 2018-19



CHANGE OVER TIME		
2017-18 A	2018-19 A	
97 out of 100	97 out of 100	
This section showcases annually	/ the overall grade of this district	

This section showcases annually the overall grade of this district to showcase their improvement over time. The overall grade is based on performance in the three domains listed below.

OVERALL PERFORMANCE DETAILS



WHERE DID THIS DISTRICT PERFORM EXCEPTIONALLY WELL?

✓ POST-SECONDARY READINESS

Student Enrollment Details 4,098 Students Enrolled Address 100 MED HIGH DR, MERCEDES, TX 78570

HOW ARE SCORES CALCULATED?

STUDENT ACHIEVEMENT

Component	Score	% of
		grade
STAAR Performance	94	40%
College, Career, and Military Readiness	99	40%
Graduation Rate	100	20%
Total	97	100%

SCHOOL PROGRESS

	The higher score of Academic Growth or Relative Performance is used.	
Component	Score	% of
		grade
Academic Growth	92	
Relative Performance	96	100%
Total	96	100%

CLOSING THE GAPS

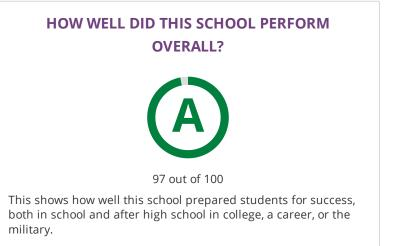
Component	Score	% of grade
Grade Level Performance	100	50.0%
Academic Growth/Graduation Rate	80	10.0%
English Language Proficiency	100	10.0%
Student Achievement	100	30.0%
Total	98	100%

FINANCE SUMMARY 2017-18



Grades Served 7-8 Student Enrollment Details 545 Students Enrolled District SOUTH TEXAS ISD Address 151 S HELEN MOORE RD, SAN BENITO, TX 78586

CHANGE OVER TIME




CHANGE OVER TIME

2017-18 Met Standard 96 out of 100 2018-19 **A** 97 out of 100

This section showcases annually the overall grade of this campus to showcase their improvement over time. The overall grade is based on performance in the three domains listed below.

OVERALL PERFORMANCE DETAILS



- ✓ TOP 25%: COMPARATIVE ACADEMIC GROWTH
 ✓ ACADEMIC ACHIEVEMENT IN MATHEMATICS
- ✓ POST-SECONDARY READINESS

- ✓ ACADEMIC ACHIEVEMENT IN ENGLISH LANGUAGE ARTS/READING
- ✓ TOP 25%: COMPARATIVE CLOSING THE GAPS
- ✓ ACADEMIC ACHIEVEMENT IN SOCIAL STUDIES

Grades Served 7-8Student Enrollment Details 545 Students EnrolledDistrict SOUTH TEXAS ISDAddress 151 S HELEN MOORE RD, SAN BENITO, TX 78586

HOW ARE SCORES CALCULATED?

STUDENT ACHIEVEMENT

The Student Achievement score is based on STAAR performance only, for this school.

SCHOOL PROGRESS		
	The higher score of Academic Growth or Relative P	erformance is used.
Component	Sco	re % of
		grade
Academic Growth	93	
Relative Performance	95	100%
Total	95	100%

Component	Score	% of
		grade
Grade Level Performance	100	30.0%
Academic Growth/Graduation Rate	100	50.0%
English Language Proficiency	100	10.0%
Student Achievement	100	10.0%
Total	100	100%

Grades Served 7-8Student Enrollment Details 573 Students EnrolledDistrict SOUTH TEXAS ISDAddress 724 SUGAR RD, EDINBURG, TX 78539

CHANGE OVER TIME

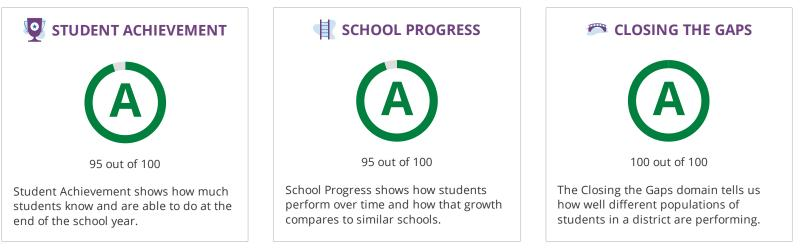


CHANGE OVER TIME

2017-18 Met Standard 97 out of 100 2018-19 **A** 97 out of 100

This section showcases annually the overall grade of this campus to showcase their improvement over time. The overall grade is based on performance in the three domains listed below.

OVERALL PERFORMANCE DETAILS



- × ACADEMIC ACHIEVEMENT IN SCIENCE
- ✓ TOP 25%: COMPARATIVE ACADEMIC GROWTH
- ✓ ACADEMIC ACHIEVEMENT IN MATHEMATICS
- ✓ POST-SECONDARY READINESS

- ✓ ACADEMIC ACHIEVEMENT IN ENGLISH LANGUAGE ARTS/READING
- ✓ TOP 25%: COMPARATIVE CLOSING THE GAPS
- ✓ ACADEMIC ACHIEVEMENT IN SOCIAL STUDIES

Grades Served 7-8 Student Enrollment Details 573 Students Enrolled District SOUTH TEXAS ISD Address 724 SUGAR RD, EDINBURG, TX 78539

MOW ARE SCORES CALCULATED?

STUDENT ACHIEVEMENT

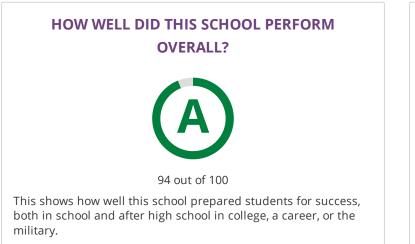
The Student Achievement score is based on STAAR performance only, for this school.

SCHOOL PROGRESS		
Component	The higher score of Academic Growth or Relative Perfor Score	mance is used. % of
component	5.016	grade
Academic Growth	91	
Relative Performance	95	100%
Total	95	100%

Component	Score	% of grade
Grade Level Performance	100	33.3%
Academic Growth/Graduation Rate	100	55.6%
Student Achievement	100	11.1%
Total	100	100%

Grades Served 9-12 Student Enrollment Details 598 Students Enrolled District SOUTH TEXAS ISD Address 510 S SUGAR RD, EDINBURG, TX 78539

CHANGE OVER TIME




CHANGE OVER TIME

2017-18 Met Standard 96 out of 100 2018-19 **A** 94 out of 100

This section showcases annually the overall grade of this campus to showcase their improvement over time. The overall grade is based on performance in the three domains listed below.

OVERALL PERFORMANCE DETAILS



- ✓ ACADEMIC ACHIEVEMENT IN SCIENCE
- × TOP 25%: COMPARATIVE ACADEMIC GROWTH
- ✓ ACADEMIC ACHIEVEMENT IN MATHEMATICS
- ✓ POST-SECONDARY READINESS

- ✓ ACADEMIC ACHIEVEMENT IN ENGLISH LANGUAGE ARTS/READING
- ✓ TOP 25%: COMPARATIVE CLOSING THE GAPS
- ✓ ACADEMIC ACHIEVEMENT IN SOCIAL STUDIES

Grades Served 9-12 Student Enrollment Details 598 Students Enrolled District SOUTH TEXAS ISD Address 510 S SUGAR RD, EDINBURG, TX 78539

HOW ARE SCORES CALCULATED?

STUDENT ACHIEVEMENT

Component	Score	% of grade
STAAR Performance	91	40%
College, Career, and Military Readiness	98	40%
Graduation Rate	100	20%
Total	96	100%

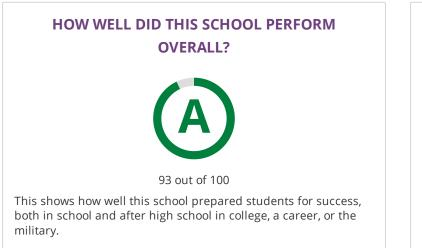
SCHOOL PROGRESS

	The higher score of Academic Growth or Relative Performance is	The higher score of Academic Growth or Relative Performance is used.	
Component	Score % of grade		
Academic Growth	84		
Relative Performance	94 100%)	
Total	94 100%)	

Component	Score	% of
		grade
Grade Level Performance	100	50.0%
Academic Growth/Graduation Rate	100	10.0%
English Language Proficiency	0	10.0%
Student Achievement	100	30.0%
Total	88	100%

Grades Served 9-12 Student Enrollment Details 817 Students Enrolled District SOUTH TEXAS ISD Address 10650 N EXPY 77/83, OLMITO, TX 78575

CHANGE OVER TIME




CHANGE OVER TIME

2017-18 Met Standard 96 out of 100 2018-19 **A** 93 out of 100

This section showcases annually the overall grade of this campus to showcase their improvement over time. The overall grade is based on performance in the three domains listed below.

OVERALL PERFORMANCE DETAILS



- ✓ ACADEMIC ACHIEVEMENT IN SCIENCE
- × TOP 25%: COMPARATIVE ACADEMIC GROWTH
- ✓ ACADEMIC ACHIEVEMENT IN MATHEMATICS
- ✓ POST-SECONDARY READINESS

- ✓ ACADEMIC ACHIEVEMENT IN ENGLISH LANGUAGE ARTS/READING
- ✓ TOP 25%: COMPARATIVE CLOSING THE GAPS
- ✓ ACADEMIC ACHIEVEMENT IN SOCIAL STUDIES

Grades Served 9-12 Student Enrollment Details 817 Students Enrolled District SOUTH TEXAS ISD Address 10650 N EXPY 77/83, OLMITO, TX 78575

HOW ARE SCORES CALCULATED?

STUDENT ACHIEVEMENT

Component	Score	% of grade
STAAR Performance	91	40%
College, Career, and Military Readiness	99	40%
Graduation Rate	100	20%
Total	96	100%

SCHOOL PROGRESS

	The higher score of Academic Growth or Relative Performance is used.	
Component		% of grade
Academic Growth	84	
Relative Performance	95 1	00%
Total	95 1	00%

Component	Score	% of grade
Grade Level Performance	100	55.6%
Academic Growth/Graduation Rate	0	11.1%
Student Achievement	100	33.3%
Total	87	100%

Grades Served 9-12 Student Enrollment Details 791 Students Enrolled District SOUTH TEXAS ISD Address 700 MED HIGH DR, MERCEDES, TX 78570

CHANGE OVER TIME




CHANGE OVER TIME

2017-18 Met Standard 94 out of 100 2018-19 **A** 94 out of 100

This section showcases annually the overall grade of this campus to showcase their improvement over time. The overall grade is based on performance in the three domains listed below.

OVERALL PERFORMANCE DETAILS



- ✓ ACADEMIC ACHIEVEMENT IN SCIENCE
- ✓ TOP 25%: COMPARATIVE ACADEMIC GROWTH
- ✓ ACADEMIC ACHIEVEMENT IN MATHEMATICS
- ✓ POST-SECONDARY READINESS

- ✓ ACADEMIC ACHIEVEMENT IN ENGLISH LANGUAGE ARTS/READING
- ✓ TOP 25%: COMPARATIVE CLOSING THE GAPS
- ✓ ACADEMIC ACHIEVEMENT IN SOCIAL STUDIES

Grades Served 9-12 Student Enrollment Details 791 Students Enrolled District SOUTH TEXAS ISD Address 700 MED HIGH DR, MERCEDES, TX 78570

HOW ARE SCORES CALCULATED?

STUDENT ACHIEVEMENT

Component	Score	% of grade
STAAR Performance	93	40%
College, Career, and Military Readiness	99	40%
Graduation Rate	100	20%
Total	97	100%

SCHOOL PROGRESS

	The higher score of Academic Growth or Relative Performance is used.	
Component	Score	% of grade
Academic Growth	85	
Relative Performance	95	100%
Total	95	100%

Component	Score	% of
		grade
Grade Level Performance	78	50.0%
Academic Growth/Graduation Rate	100	10.0%
English Language Proficiency	100	10.0%
Student Achievement	100	30.0%
Total	87	100%

Grades Served 9-12 Student Enrollment Details 774 Students Enrolled District SOUTH TEXAS ISD Address 900 MED HIGH DR, MERCEDES, TX 78570

CHANGE OVER TIME




CHANGE OVER TIME

2017-18 Met Standard 97 out of 100 2018-19 **A** 94 out of 100

This section showcases annually the overall grade of this campus to showcase their improvement over time. The overall grade is based on performance in the three domains listed below.

OVERALL PERFORMANCE DETAILS



- ✓ ACADEMIC ACHIEVEMENT IN SCIENCE
- ✓ TOP 25%: COMPARATIVE ACADEMIC GROWTH
- ✓ ACADEMIC ACHIEVEMENT IN MATHEMATICS
- ✓ POST-SECONDARY READINESS

- ✓ ACADEMIC ACHIEVEMENT IN ENGLISH LANGUAGE ARTS/READING
- ✓ TOP 25%: COMPARATIVE CLOSING THE GAPS
- ✓ ACADEMIC ACHIEVEMENT IN SOCIAL STUDIES

Grades Served 9-12 Student Enrollment Details 774 Students Enrolled District SOUTH TEXAS ISD Address 900 MED HIGH DR, MERCEDES, TX 78570

HOW ARE SCORES CALCULATED?

STUDENT ACHIEVEMENT

Component	Score	% of grade
STAAR Performance	94	40%
College, Career, and Military Readiness	99	40%
Graduation Rate	100	20%
Total	97	100%

SCHOOL PROGRESS

	The higher score of Academic Growth or Relative Performance is used.	
Component	Score	% of grade
Academic Growth	89	
Relative Performance	95	100%
Total	95	100%

Component	Score	% of grade
Grade Level Performance	100	55.6%
Academic Growth/Graduation Rate	25	11.1%
Student Achievement	100	33.3%
Total	88	100%